


## **Calliope Modular Corner Chair**

# **CALLIOPE**

# **ASSEMBLY INSTRUCTIONS**



### **PARTS LIST**

LABEL	PICTURE	DESCRIPTION	QTY
А		Corner Chair Body	1
В		Legs	4
С		Plastic Spacer	4
D		Back cushion	1
E		Arm cushion	1

#### **BEFORE BEGINNING ASSEMBLY:**



Read instructions cover to cover



Have two adults on hand for assembly



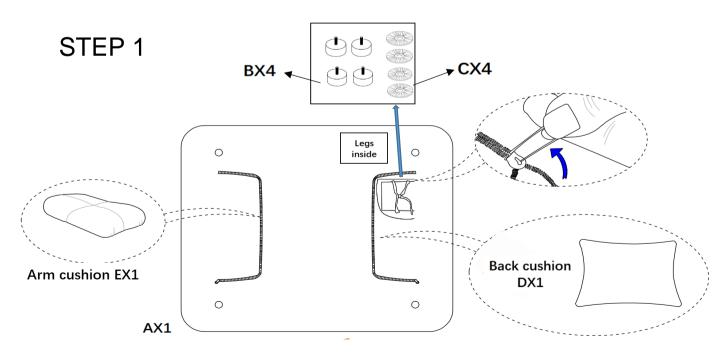
Do NOT assemble on flooring or carpet. Assemble on a clean nonmarring surface (ex: packing foam)



Save all packaging until assembly is completed

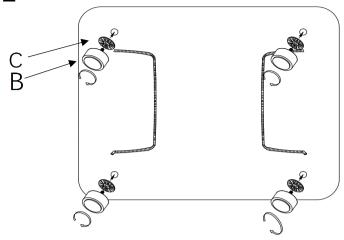
Need a part? Call TOV at 516-888-3355 or email service@tovfurniture.com

## **ASSEMBLY STEPS**



- 1. Position the Corner Chair body with its bottom facing up.
- 2. Open the zippered compartment to remove the 4 legs, back cushion and arm cushion.

### STEP 2



Install the legs by threading them into the pre-drilled holes as illustrated.

### **CARE & MAINTENANCE-**



Do not put hot items directly on furniture surface.



Do not clean furniture with harsh cleansers or polish.



Dust and wipe up spills using a clean, non-colored, lint-free cloth.



Stains may be removed with mild soap solution and a damp cloth.



Do not place furniture under direct sunlight.



Do not place furniture near heating or cooling vents.



Do not write on furniture without a padded barrier to protect the surface.



Do not place furniture outside, for indoor use only.